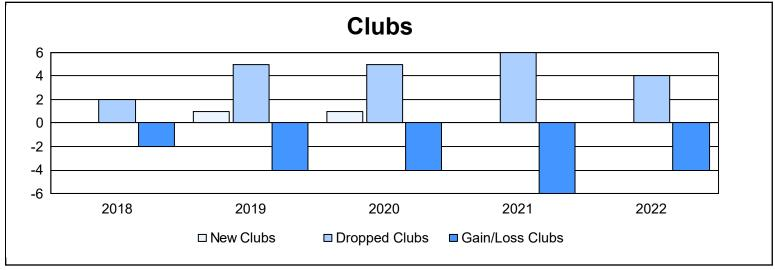
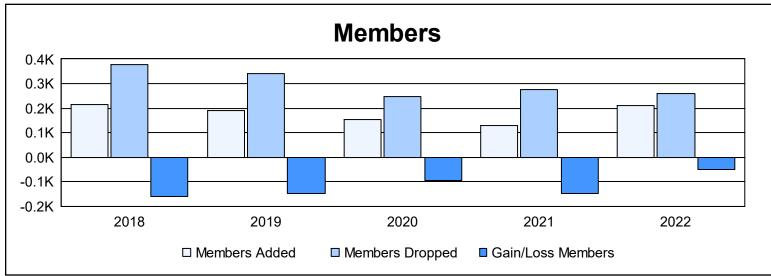
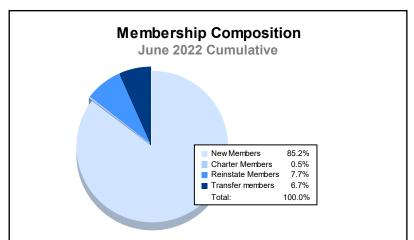
District 43 Y

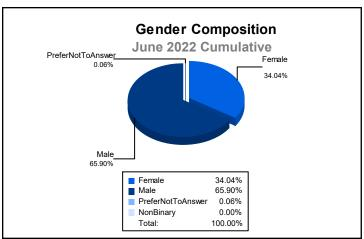
As of June 2022 Cumulative

Year	New Clubs	Dropped Clubs	Gain/ Loss Clubs	New Members	Charter Members	Reinstate Members	Transfer Members	Total Member Added	Total Members Dropped	Gain/ Loss Members
2017-2018	0	2	-2	179	0	29	8	216	377	-161
2018-2019	1	5	-4	152	21	17	2	192	341	-149
2019-2020	1	5	-4	107	22	10	14	153	249	-96
2020-2021	0	6	-6	112	2	8	6	128	275	-147
2021-2022	0	4	-4	178	1	16	14	209	259	-50
Average	0	4	-4	146	9	16	9	180	300	-121









MBR0065 Page 2 of 2 3/8/2023 9:28:39AM